

the perfect outdoor furniture set for gathering around with friends and family.

HAVANA MODEL

SOFA 2 SEATS SIDE CONNECTED- SIZE 210×90 SOFA 3 SEATS SIDE CONNECTED- SIZE 280×90 CENTER TABLE 140 x 70 CM

ARMCHAIR

Iron Metal Electrostatic Wood pitchpine Fabric Waterproof

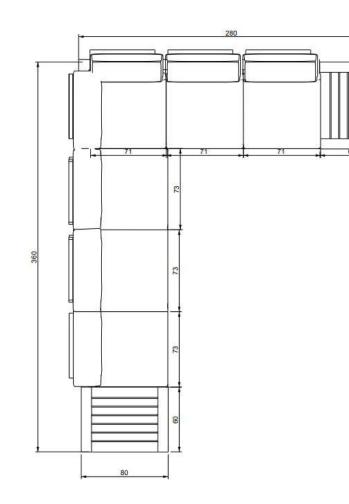


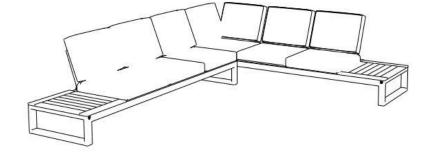
"This piece stands out for its distinctive angled back, complemented by a unique slice of wood at the rear and an intriguing metal leg design."

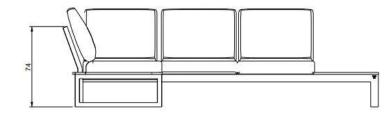


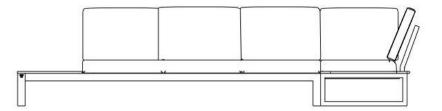














WAME SEPARATED ITEMS

